Normandy

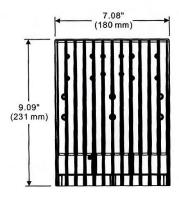
FULL CUT-OFF LED WALL PACK FAMILY

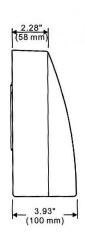
CATALOG #	TYPE
PROJECT/LOCATION	
APPROVED BY	

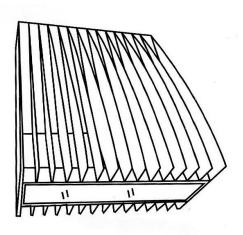
SPECIFICATIONS

- HOUSING Precision die cast aluminum housing with with stainless steel hardware.
- $\bullet\,$ LENS Tempered glass lens secured with stainless steel hardware.
- FINSH Chip and fade resistant powder coat finish.
- MOUNTING Mounts to standard 4" square electrical junction boxes.
- DRIVER High temperature rated, universal voltage (120-277V) driver standard.
- PHOTOCELL (Optional) Industrial grade dual voltage 120/277V photocell.
- COMPLIANCE Built to comply with U.S. and Canadian Safety Standards. Suitable for outdoor Wet locations. IP67 Tested and Rated.









ORDERING GUIDE:

LED Wattage Series

Color Temp

Voltage

Finish

Options

SERIES

NY = Normandy Series

LED WATTAGE

LED20 = 20 Watt LED **LED30** = 30 Watt LED

COLOR TEMP (LED)

35K = ±3500K range LED 4K = ±4000K range LED **5K** = ±5000K range LED

VOLTAGE

EBU = High Temp Universal Volt (120-277V)

FINISH

BZ = Bronze Standard

9328 = Integral Dual Voltage Photocell – 120/277V

MSI1 = Motion Sensor Integral (Microwave)
—Single Circuit:-OFF / ALL-ON

MSI2 = Motion Sensor Integral (Microwave)

-Single Circuit: HALF-ON / ALL-ON

REL82 = Remote Emergency Battery: LED 4W

